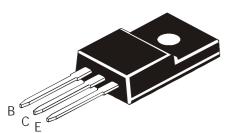


Continental Device India Limited

An ISO/TS 16949 and ISO 9001 Certified Manufacturer



NPN PLANAR POWER DARLINGTON TRANSISTOR



CFD1025

TO-220FP Fully Isolated Plastic Package

Power Darlington for use in Linear Switching Applications

ABSOLUTE MAXIMUM RATINGS

DESCRIPTION	SYMBOL	VALUE	UNIT
Collector Base Voltage	V _{CBO}	200	V
Collector Emitter Voltage	V _{CEO}	150	V
Emitter Base Voltage	V _{EBO}	7.0	V
Collector Current DC	I _C	8.0	Δ.
Collector Current Peak	I _{CP}	12.0	A
Base Current DC	I _B	0.5	^
Base Current Peak	I _{BP}	1.0	A
Power Dissipation @ T _c =25°C	P _D	35	W
Junction Temperature	T _j	+150	°C
Storage Temperature	T _{stg}	-55 to +150	°C

THERMAL RESISTANCE

	_			4
Junction to Case	R_{th} (i.c.)	2.5	°C/W	1

ELECTRICAL CHARACTERISTICS (T_c=25°C)

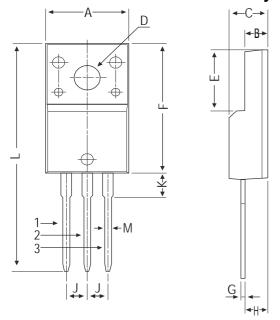
DESCRIPTION	SYMBOL	TEST CONDITION	MIN	TYP	MAX	UNIT
Collector Cut Off Current	I _{CBO}	$V_{CB}=200V$, $I_{E}=0$			0.1	mA
	I_{CEO}	V_{CE} =150V, I_{B} =0			0.1	mA
Emitter Cut Off Current	I _{EBO}	$V_{EB}=7V$, $I_{C}=0$			5.0	mA
DC Current Gain	h _{FE}	$V_{CE}=3V$, $I_{C}=5A$	1,500		30,000	
Collector Emitter Saturation Voltage	V _{CE (sat)}	$I_C=5A$, $I_B=10mA$			1.5	V
Base Emitter Saturation Voltage	V _{BE (sat)}	$I_C=5A$, $I_B=10mA$			2.0	V
Transition frequency	f⊤	$V_{CE}=10V$, $I_{C}=0.8A$		50		MHz

SWITCHING TIME

Turn On Time	t _{on}	I _{B1} =I _{B2} =10mA, I _C =5A,		2	μs
Storage Time	t _s			8	μs
Fall Time	t _f	$R_L=5\Omega$, $V_{BB2}=4V$		5	μs

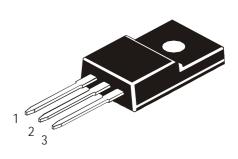
TO-220FP Fully Isolated Plastic Package

TO-220FP Fully Isolated Plastic Package



DIM	MIN	MAX					
Α	9.96	10.36					
В	2.60	3.00					
С	4.50	4.90					
D	3.10	3.30					
E	7.90	8.20					
F	16.87	17.27					
G	0.45	0.50					
Н	2.56	2.96					
J	2.34	2.74					
K	_	3.08					
L	_	30.05					
М	_	0.80					
All diminsions in mm							

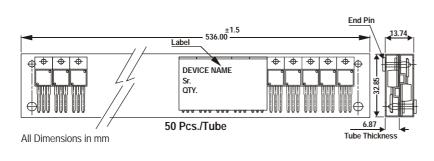
All diminsions in mm.

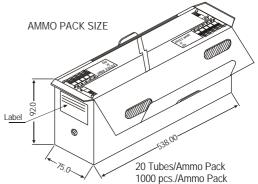


Pin Configuration

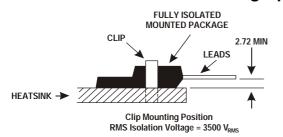
- 1. Base
- 2. Collector
- 3. Emitter

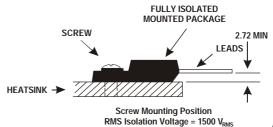
TO-220 FP Tube Packing





Mounting Option for TO-220FP





All dimensions in mm

Packing Detail

PACKAGE	STANDARDPACK		INNER CARTON BOX		OUTER CARTON BOX		
	Details	Details Net Weight / Oty		Qty	Size	Qty	Gr Wt
TO-220FP	200 pcs/polybag 50 pcs/tube	396 gm/200 pcs 135 gm/50 pcs	3" x 7.5" x 7.5" 3.5" x 3.7" x 21.5"		17" x 15" x 13.5" 19" x 19" x 19"	16K 10K	36 kgs 28 kgs

Notes CFD1025

TO-220FP Fully Isolated Plastic Package

Disclaimer

The product information and the selection guides facilitate selection of the CDIL's Discrete Semiconductor Device(s) best suited for application in your product(s) as per your requirement. It is recommended that you completely review our Data Sheet(s) so as to confirm that the Device(s) meet functionality parameters for your application. The information furnished in the Data Sheet and on the CDIL Web Site/CD are believed to be accurate and reliable. CDIL however, does not assume responsibility for inaccuracies or incomplete information. Furthermore, CDIL does not assume liability whatsoever, arising out of the application or use of any CDIL product; neither does it convey any license under its patent rights nor rights of others. These products are not designed for use in life saving/support appliances or systems. CDIL customers selling these products (either as individual Discrete Semiconductor Devices or incorporated in their end products), in any life saving/support appliances or systems or applications do so at their own risk and CDIL will not be responsible for any damages resulting from such sale(s).

CDIL strives for continuous improvement and reserves the right to change the specifications of its products without prior notice.



CDIL is a registered Trademark of
Continental Device India Limited
C-120 Naraina Industrial Area, New Delhi 110 028, India.
Telephone + 91-11-2579 6150, 5141 1112 Fax + 91-11-2579 5290, 5141 1119
e-mail email@cdil.com www.cdilsemi.com

CFD1025Rev 280104D